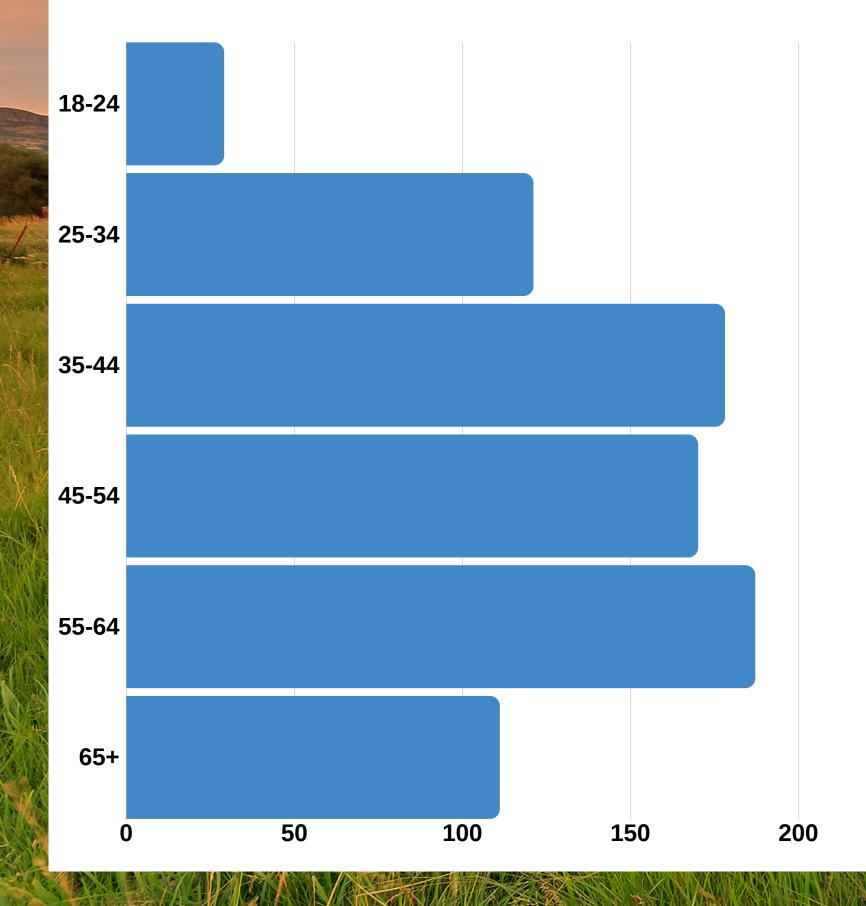


Survey Responses



English - 778 Spanish - 18

Total: 796

Age Group	Total	English	Spanish	Overall %
17 and under	0	0	0	0
18-24	29	29	0	3.6%
25-34	121	115	6	15.2%
35-44	178	168	10	22.4%
45-54	170	168	2	21.4%
55-64	187	187	0	23.5%
65+	111	111	0	13.9%
Total	796	778	18	100%

Gender

English

• Male: 210

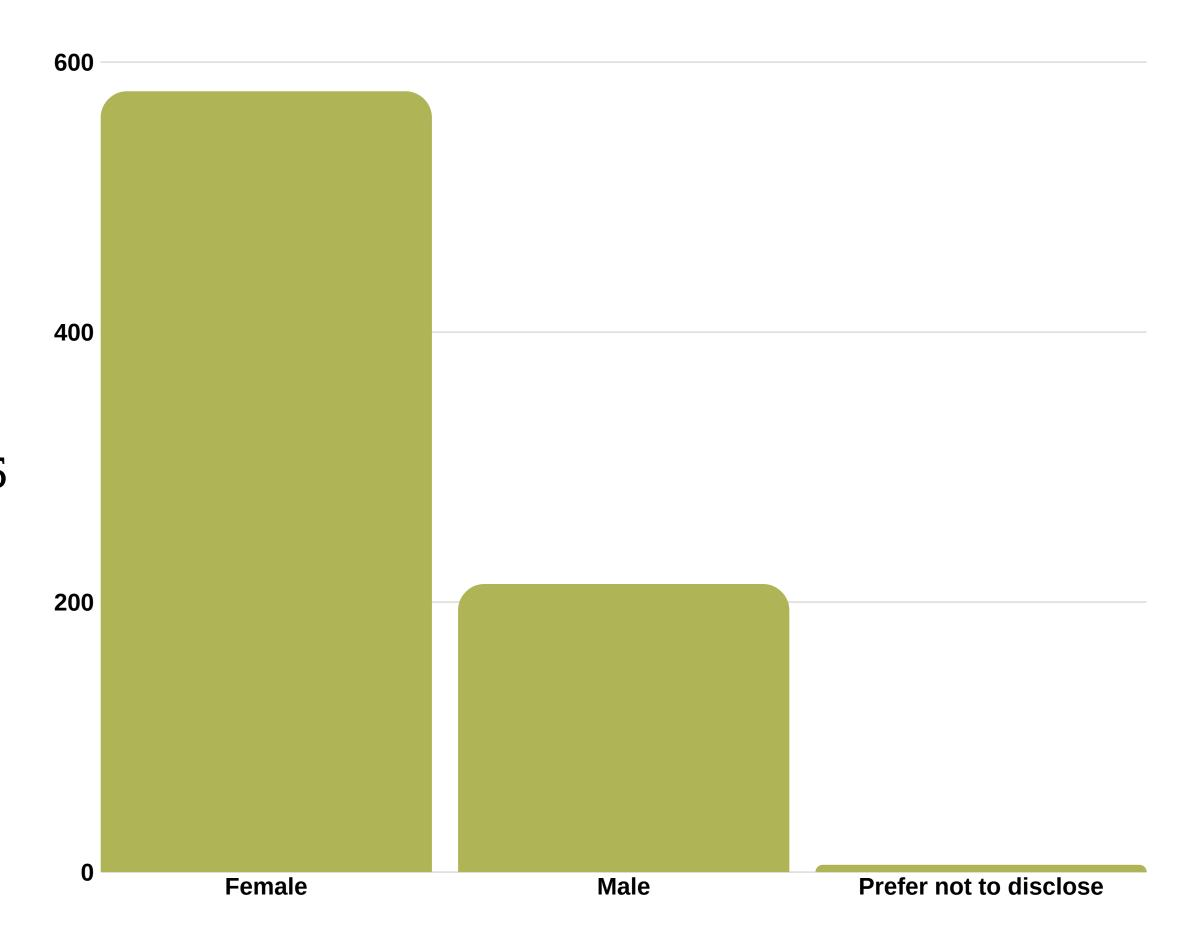
• Female: 563

• Prefer not to disclose: 5

Spanish

• Male: 3

• Female: 15



Zip Code

East Side: 301

- 84061 (Peoa) 15 84033 (Henefer) 38
- 84055 (Oakley) 32 84024 (Echo) 2

- 84036 (Kamas) 94 84017 (Coalville) 120

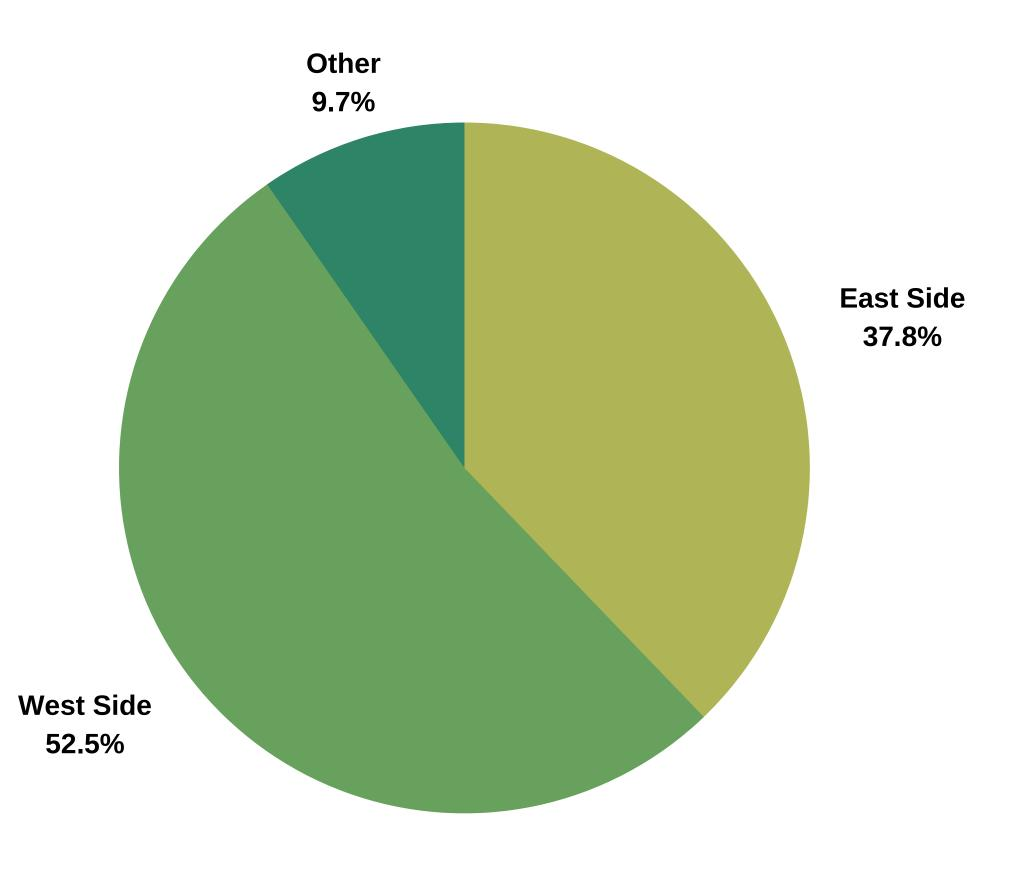
West Side: 418

- 84098 (Snyderville Basin) 318
- 84068 (Park City) 6
- 84060 (Park City) 94

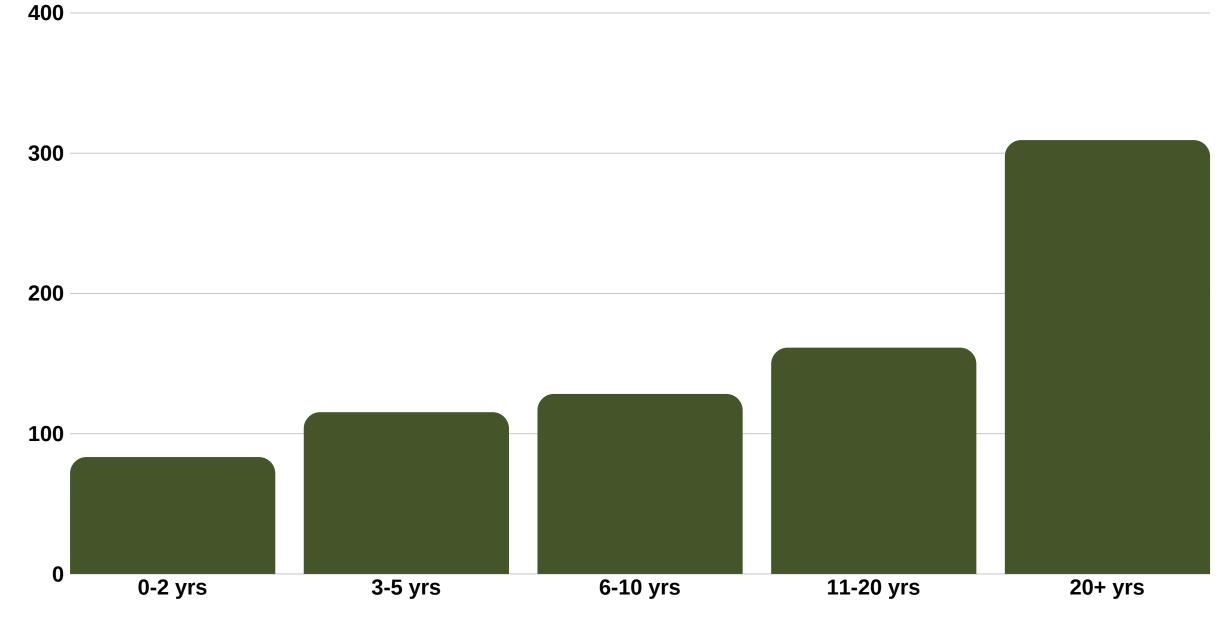
Other Counties/States: 77

- Wasatch County: 18
- Salt Lake County: 15
- Morgan County: 6
- Utah County: 6
- Davis County 6:

- Wyoming: 2
- Ohio: 5
- Michigan: 1
- Georgia: 1
- Colorado: 1



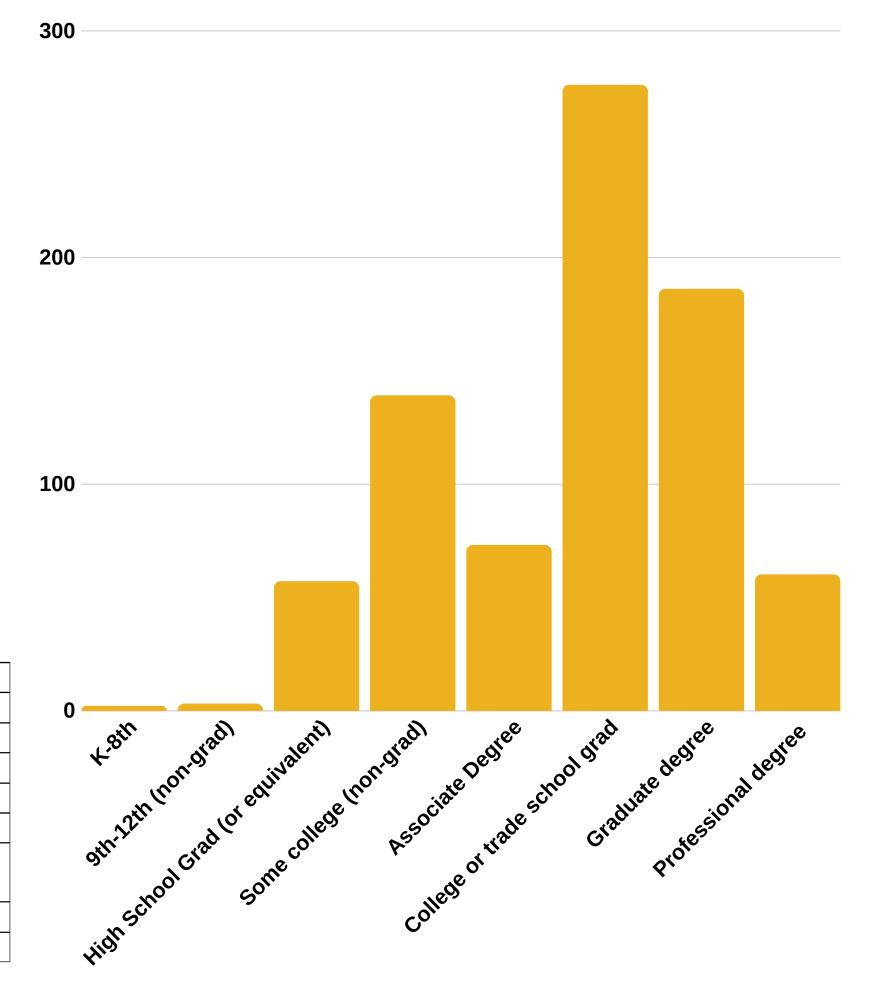
Years lived in Summit County



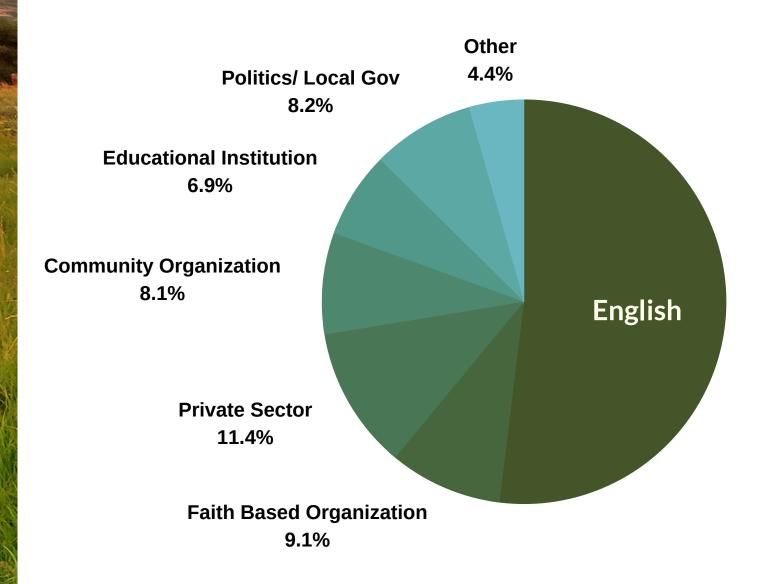
Years lived	Total	English	Spanish	Total %
0-2 <u>yrs</u>	83	79	4	10.4
3-5 <u>yrs</u>	115	114	1	14.4
6-10 <u>yrs</u>	128	125	3	16.1
11-20 <u>yrs</u>	161	155	6	20.2
20+ <u>yrs</u>	309	305	4	38.7
Total Surveys	796	778	18	100

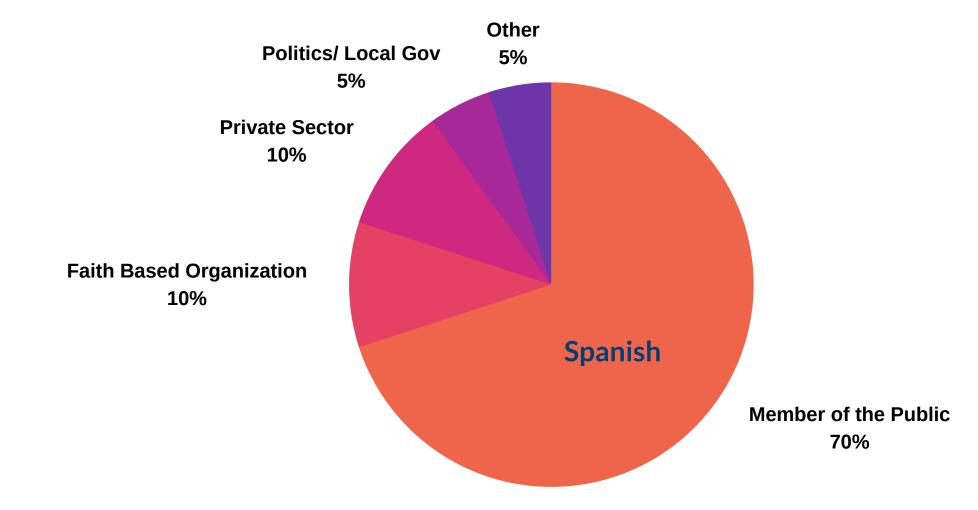
Education Level

	1		T	ı
Level of Education	Total	English	Spanish	Overall %
K – 8 th Grade	2	1	1	0.25%
9 – 12 th Grade	3	1	2	0.38%
High School Grad or equivalent	57	51	6	7.16%
Some college (non-graduate)	139	135	4	17.0%
Associate Degree	73	73	0	9.17%
College of Trade School Grad	276	275	1	34.7%
(Bachelor's Degree or Equivalent)				
Graduate Degree	186	183	3	23.4%
Professional Degree	60	59	1	7.5%



Role in the Community

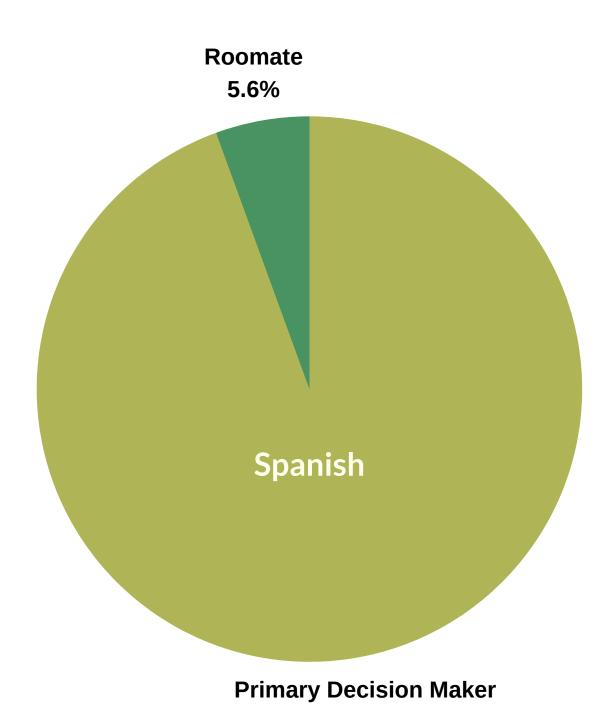




Member of the Public 51.9%

Role in the Community	English	Spanish
Member of the Public	77.38 %	77.78%
Faith Based Organization	13.50%	11.11%
Private Sector	16.97%	11.11%
Community Organization	12.08%	0
Educational Institution	10.28%	0
Politics/ Local Government	12.21%	5.56%
Other	6.56%	5.56%

Role in the Household



94.4%

Role in the Household English Spanish
Parent/ Guardian/ 85.35% 94.44%
Primary Decision Maker
Child/ Minor 1.54% 0
Roommate 4.5% 5.56%

11.31%

0

Single-person Household

English

Single-person household

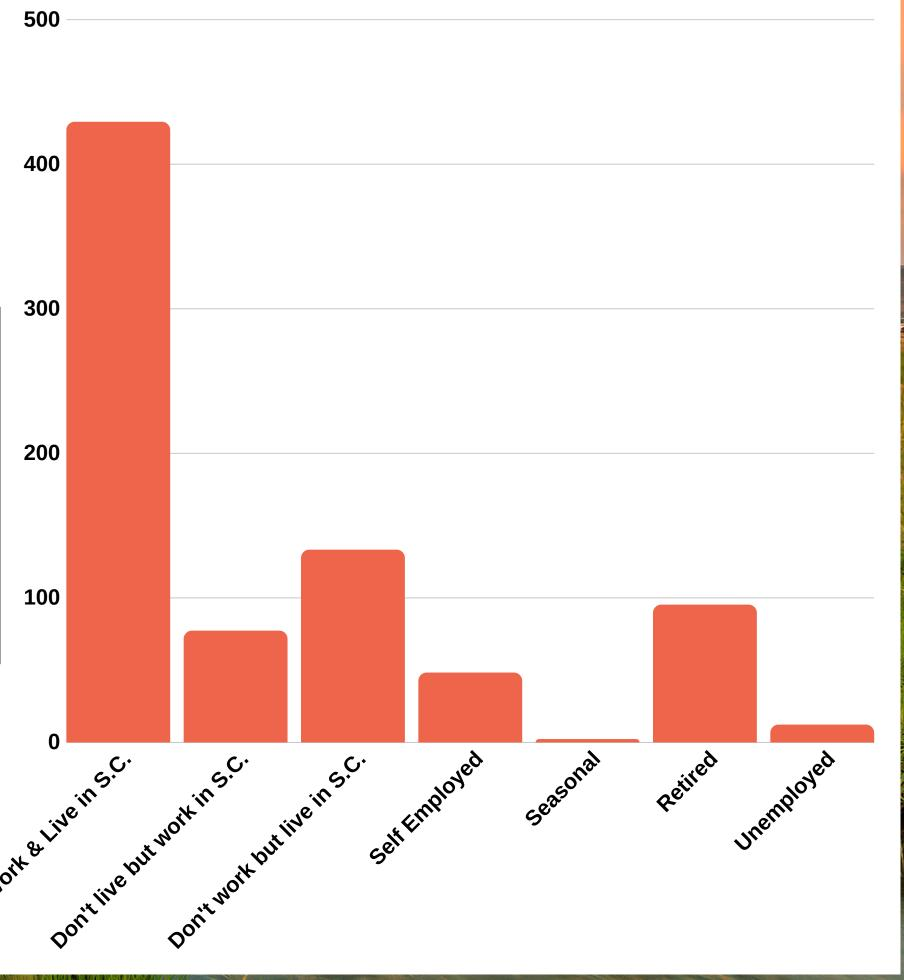
11%

Roomate

4.4%

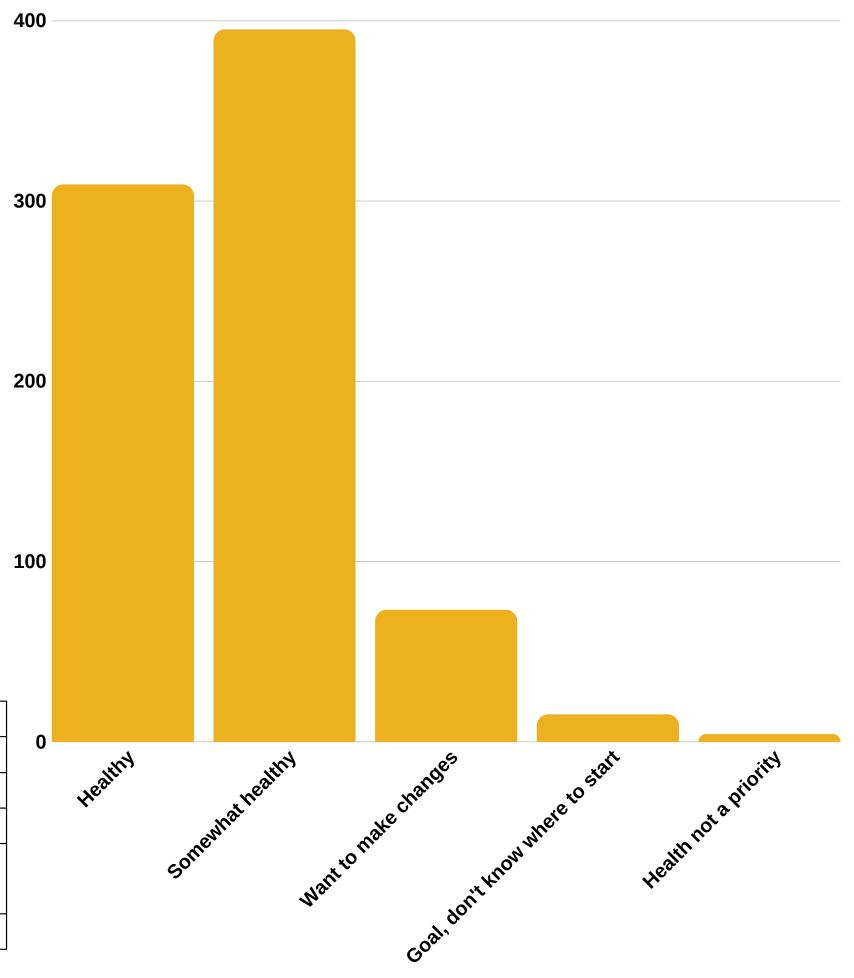
Residency & Employment

Residency and Employment	Total	English	Spanish	Total %
Work & Live in Summit	429	416	13	53.9
County				
Don't live in SC, but work in	77	77	0	9.7
SC				
Do not work in SC but live in	133	130	3	16.7
SC				
Self-employed, live in SC	48	47	1	6.0
Seasonal/Temp resident	2	2	0	0.25
Retired	95	95	0	11.9
Unemployed	12	11	1	1.5



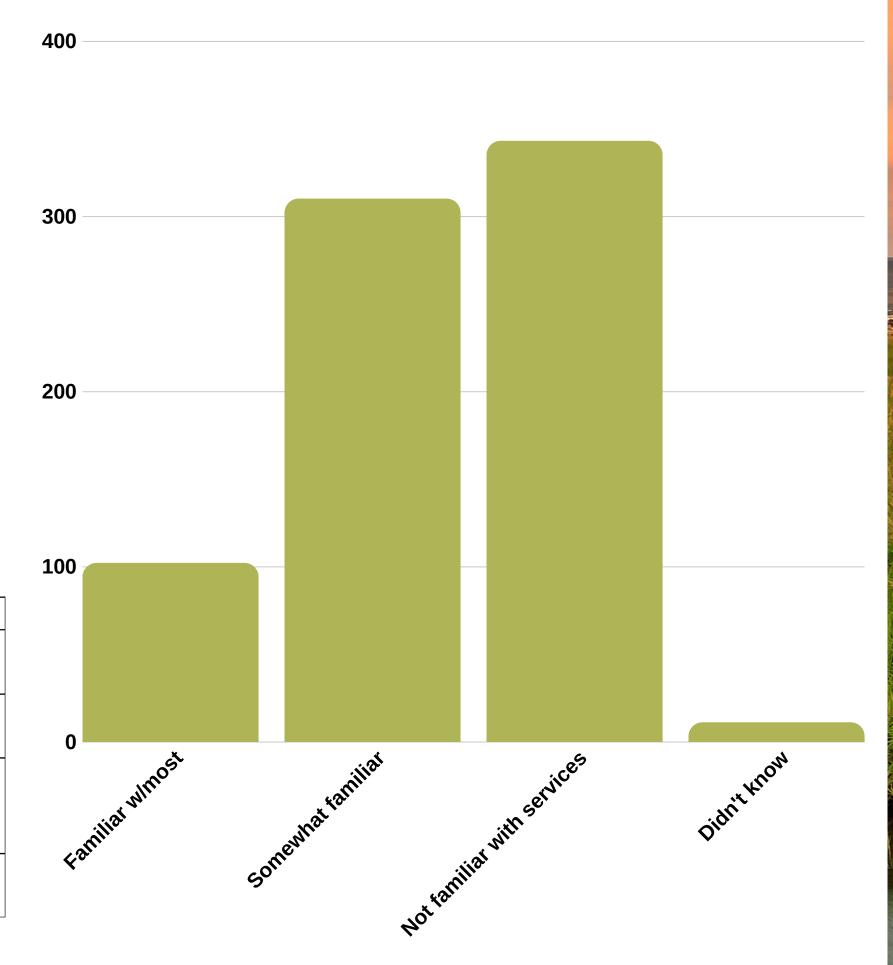
How would you rate your overall health?

Rating	Total	English	Spanish	Total %
Healthy	309	304	5	38.8
Somewhat healthy	395	389	6	49.6
Want to make changes	73	69	4	9.17
Goal of getting healthy, don't	15	12	3	1.9
know where to start				
Health is not a priority	4	4	0	0.5



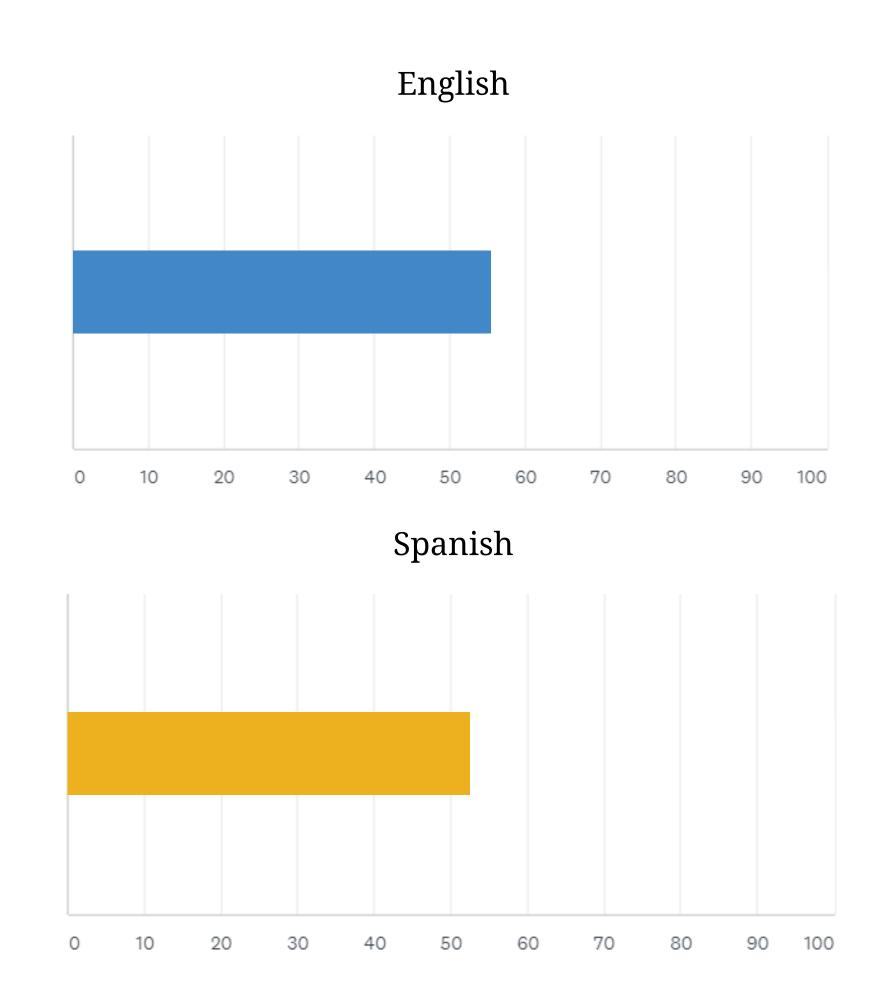
Knowledge of health department programs

Knowledge Level	Total	English	Spanish	Total %
Familiar with most, if not all services	102	98	4	12.8
Somewhat familiar with services	310	303	7	38.9
I know we have a health department, but not familiar with services	343	337	6	43.1
Didn't know we had a health department	41	40	1	0.5



Rank your public health knowledge

- Average English response was 55 out of 100
- Average Spanish response was 52 out of 100



Question 12 & 13

Summit County often ranks among the top counties in National and State reports for general health and health outcomes, yet there may be undocumented concerns that exist within our community. In your opinion, what is the greatest public health concern, aside from mental health, in our community?


Tobacco/Drug/Alcohol			
/Vaping		Personal Health	
Lack of Understanding	66	Lack of Understanding	44
Community Dynamics	50	Community Dynamics	35
Community Growth	32	Community Growth	20
No Resources	22	No Resources	14
Other	28	Other	25

IMU's & Vaccines		Services - Health Care	
Lack of Understanding	34	Lack of Understanding	32
Community Dynamics	23	Community Dynamics	19
Community Growth	14	Community Growth	15
No Resources	8	No Resources	13
Other	14	Other	19

Lack of understanding	9
Lack of Resources	21
I don't know	46
Immunizations and Vaccines	94
Health Care Services	101
Tobacco/ Drugs/ Alcohol/	201
Vaping	
No concern	9
Environmental	72
Communication and the Built	23
Environment	
Aging Population	30
Disabled Population	3
Miscellaneous	76
Personal Health	142
Injury Prevention	18
Transient Population	4
Emerging Public Health	20
Concerns	

Question 14 & 15

Community Health Assessments help create strategic plans to improve the future of Public Health Efforts, ultimately resulting in greater efficiencies while maximizing resources. In your opinion, what is the greatest public health risk, aside from mental health, the younger generations of Summit County will face in 20 years?



Tobacco/Drug/Alcohol/ Vaping		Environmental		Personal Health	
Community Dynamics	65	Community Dynamics	19	Community Dynamics	29
Community Growth	62	Community Growth	24	Community Growth	26
Lack of Understanding	138	Lack of Understanding	51	Lack of Understanding	48
No Resources	42	No Resources	15	No Resources	17
Other (please specify)	41	Other (please specify)	18	Other (please specify)	23

Lack of understanding	12
Lack of Resources	16
I don't know	41
Immunizations and Vaccines	80
Health Care Services	79
Tobacco/ Drugs/ Alcohol/	226
Vaping	
No concern	4
Environmental	128
Communication and the Built	34
Environment	
Aging Population	5
Disabled Population	0
Miscellaneous	89
Personal Health	148
Injury Prevention	11
Transient Population	2
Emerging Public Health	34
Concerns	

If you were to suggest starting one new public health program that would have the greatest impact in our community, what would that program be?

Improve understanding	10
Increase Resources	29
I don't know	144
Immunizations and Vaccines	41
Health Care Services	85
Tobacco/ Drugs/ Alcohol/	101
Vaping	
No concern	13
Environmental	55
Communication and the Built	41
Environment	
Aging Population	22
Disabled Population	2
Miscellaneous	158
Personal Health	165
Injury Prevention	8
Transient Population	0
Emerging Public Health	12
Concerns	

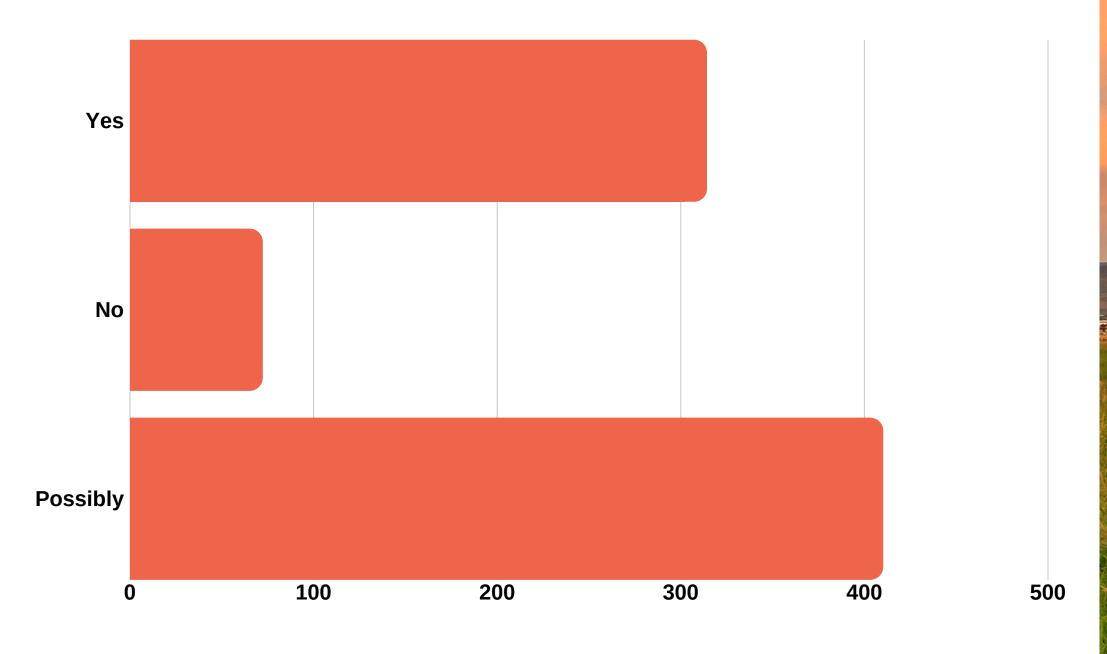
In your opinion, what is the Health Department doing right to promote and improve public health and community health outcomes?

Education & Awareness	165
Activities & Events	62
Easy to Contact	20
Environmental Oversight	23
Programming in the Community	150
Public Presence and Social	152
Media	
Partner & Collaboration	35
WIC & EI	24
Elderly Population	9
No Answer	37
Don't Know	266
Miscellaneous	105
IVIISCEIIaiieous	100

What is one health related area that you feel the health department could improve upon existing efforts?

Immunizations & Vaccines	47
Nutrition	23
Active Transportation	4
Environmental Programs & Oversight	33
Children's Health	24
Aging Population	21
Communication	143
Unintentional Injury/ Concussion	5
Addiction & Drug Education	38
Population Health	37
Programs for the Disabled	5
Social Determinants of Health	4
Emerging Public Health Issues	14
Women's Health	7
Teen Advocacy	13
Access to Health Services & Care	69
No Answer	240
Miscellaneous	144

As the community grows, so does the demand for essential services offered by the Health Department and resources are needed to meet this demand. Given this information, would you support a small Health, Safety, and Wellness mill levy dedicated to supporting the services offered by the Summit County Health Department?



Response	English	Spanish
Yes	302	12
No	72	0
Possibly, if more	404	6
information was provided		